

### **Semen Market Survey 2021 Results**

#### In 2021 the data is presented in a calendar year format

This information was historically a financial year. From 2021 the format is a calendar year as agreed by participants

#### Thank you to the Survey Participants

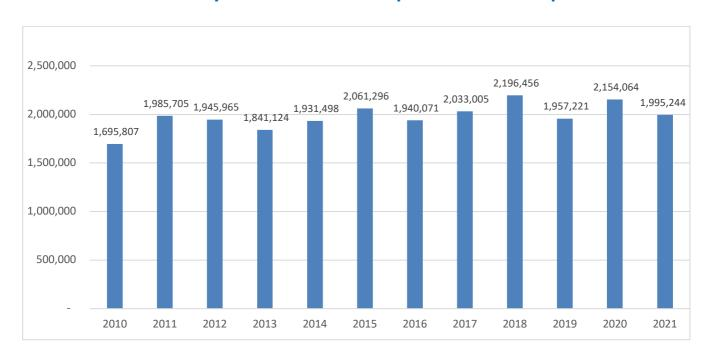
#### Dairy:

ABS Australia | Agrigene | Alta Genetics | LIC | Semex | ST Genetics Australia | TLG VIC-GAC | Viking Genetics | World Wide Sires

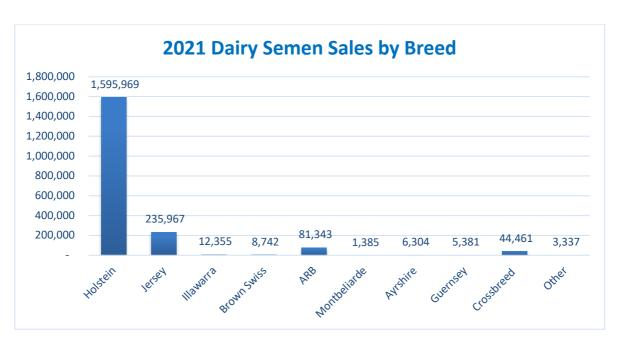
#### Beef:

ABS Australia | Agrigene | Alta Genetics | LIC | Rocky Repro | Semex | ST Genetics Australia | TLG VIC-GAC | Viking Genetics | World Wide Sires

### **Total Dairy Semen Sales for Import-Domestic-Export**



# **Total Dairy Semen Sales by breed for Import, Domestic and Export**

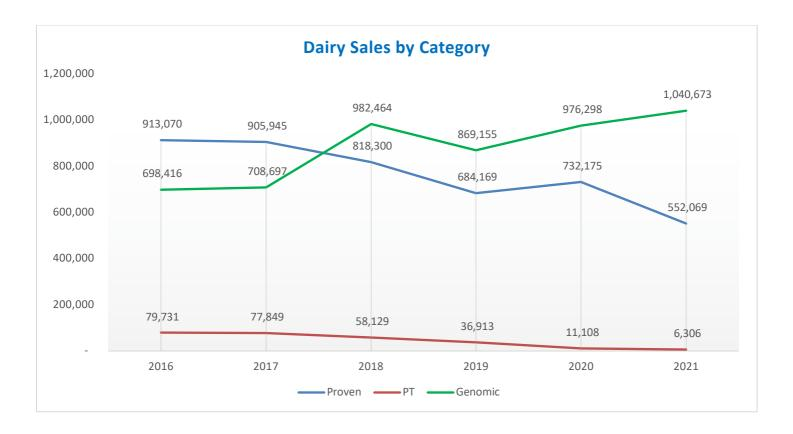


Note: The next table shows a year on year snapshot

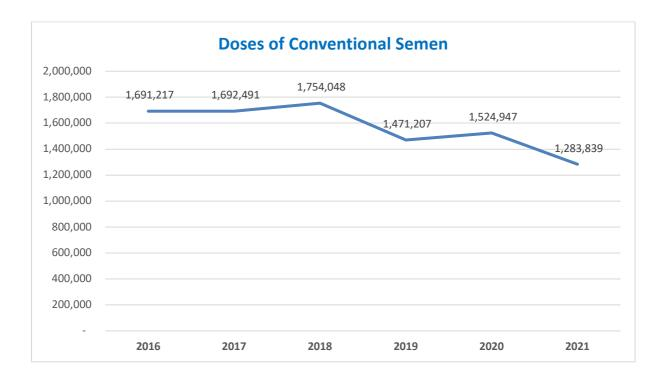
# **Dairy Semen Sales by Breed – Year on Year Comparison**

|              | 2015      | 2016      | 2017      | 2018      | 2019      | 2020      | 2021      |
|--------------|-----------|-----------|-----------|-----------|-----------|-----------|-----------|
| Holstein     | 1,597,106 | 1,516,992 | 1,609,595 | 1,733,733 | 1,521,883 | 1,735,095 | 1,595,969 |
| Jersey       | 327,186   | 270,795   | 281,648   | 301,945   | 287,231   | 268,265   | 235,967   |
| Illawarra    | 12,281    | 14,540    | 11,216    | 16,845    | 10,841    | 9,603     | 12,355    |
| Brown Swiss  | 15,351    | 12,545    | 11,832    | 11,481    | 8,982     | 7,040     | 8,742     |
| ARB          | 55,180    | 48,210    | 58,512    | 67,151    | 65,797    | 72,341    | 81,343    |
| Montbeliarde | 2,563     | 2,736     | 1,972     | 1,770     | 2,061     | 1,166     | 1,385     |
| Ayrshire     | 9,193     | 13,671    | 8,427     | 7,251     | 6,647     | 5,808     | 6,304     |
| Guernsey     | 4,374     | 6,043     | 3,707     | 5,012     | 4,781     | 4,098     | 5,381     |
| Corssbred    | 34,577    | 48,475    | 41,375    | 43,278    | 43,207    | 43,626    | 44,461    |
| Other        | 3,485     | 6,091     | 4,721     | 7,990     | 5,791     | 7,022     | 3,337     |
| Total        | 2,061,296 | 1,940,098 | 2,033,005 | 2,196,456 | 1,957,221 | 2,154,064 | 1,995,244 |

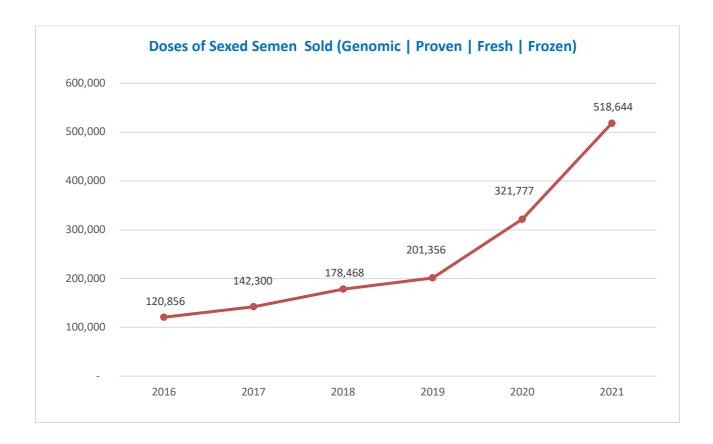
# **Dairy Semen Sales by Category**



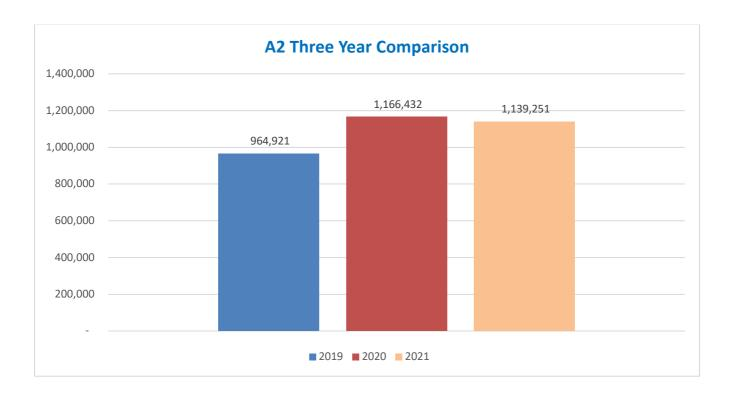
#### **Doses of Conventional Semen**



#### **Doses of Sexed Semen Sold**

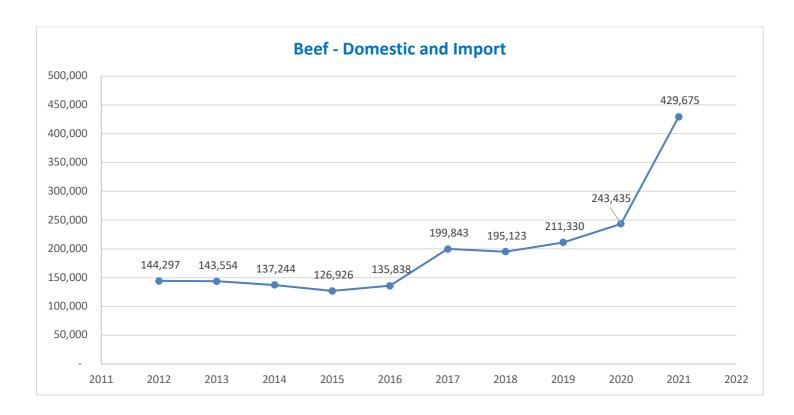


# Percentage of total doses of semen sold from bulls genomically selected for A2

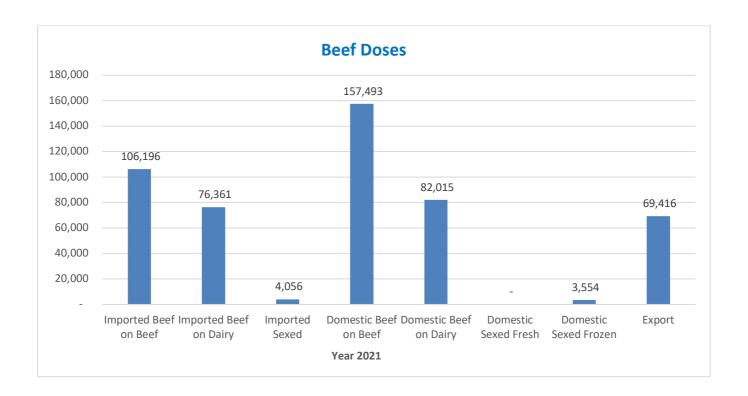


Note: 2019 was the beginning of measuring A2. The chart represents the three years where data has been captured.

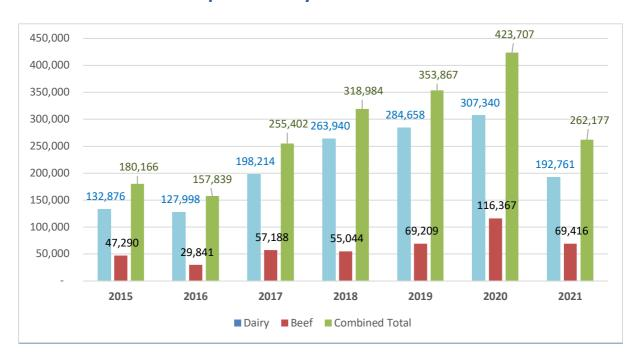
### **Beef Doses**



#### **2021** Beef Doses



### **Export – Dairy and Beef Doses**



This data is proudly procuded by NHIA.

Thank you to the supporting companies who supplied their data to track this vaulable information.

#### **Dairy Participants**

ABS Australia | AgriGene | Alta Genetics | LIC | Semex | ST Genetics Australia | TLG VIC-GAG | Viking Genetics | World Wide Sires

#### **Beef Participants**

ABS Australia | Agrigene | Alta Genetics | LIC | Rocky Repro | Semex | ST Genetics Australia | TLG VIC-GAG | Viking Genetics | World Wide Sires

\_\_\_\_\_\_